





Challenge Scorecard

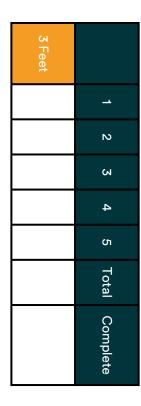
SHORT PUTTS

.....

Junior Name:



- You should attempt the challenge for the next level you are aiming to complete across each skill
- You should have your coach or another junior mark this scorecard
- Use the Challenge Cards to understand the challenge
- · Be supportive of others at all times
- The challenge isn't a test so enjoy your attempt and try your best
- If you complete a challenge you or your coach should mark it as complete on the GLF. Connect App and in the MyAcademy folder.
- For every successful attempt a tick is placed in the box for that attempt on the scorecard opposite. If you succesfully completed the challenge a tick is placed in the complete column





LONG PUTTS

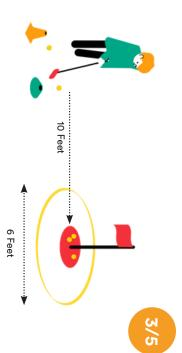
.....

Junior Name:

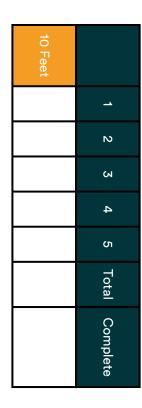




Putting 3 balls to within a You have 5 attempts 6-foot circle from 10 feet.



- You should attempt the challenge for the next level you are aiming to complete across each skill
- You should have your coach or another junior mark this scorecard
- Use the Challenge Cards to understand the challenge
- · Be supportive of others at all times
- The challenge isn't a test so enjoy your attempt and try your best
- If you complete a challenge you or your coach should mark it as complete on the GLF. Connect App and in the MyAcademy folder.
- For every successful attempt a tick is placed in the box for that attempt on the scorecard opposite. If you succesfully completed the challenge a tick is placed in the complete column



JUNIOR GOLF ACADEMY



Challenge Scorecard

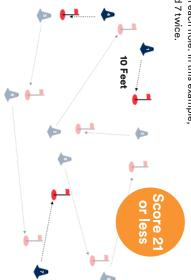
SCORING PUTTS

.....

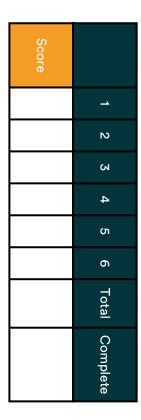
Junior Name:

Complete this Level 2 Challenge by:

- Scoring a total of 21 or less over 6 holes
- complete holes 1, 4 and 7 twice. Start 10 feet away from each hole. In this example,



- You should attempt the challenge for the next level you are aiming to complete across each skill
- You should have your coach or another junior mark this scorecard
- Use the Challenge Cards to understand the challenge
- · Be supportive of others at all times
- The challenge isn't a test so enjoy your attempt and try your best
- If you complete a challenge you or your coach should mark it as complete on the GLF. Connect App and in the MyAcademy folder.
- For every hole add your total score in the box for that attempt on the scorecard opposite. If you successfully completed the challenge a tick is placed in the complete column







Challenge Scorecard

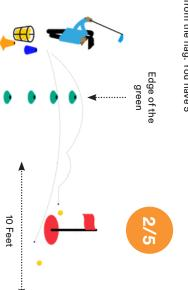
CHIPPING

.....

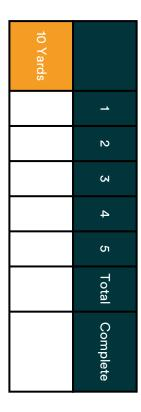
Junior Name:

Complete this Level 2 Challenge by:

- Chipping 2 balls within a 10-foot circle from a starting
- distance of 10 yards from the flag. You have 5 attempts.



- You should attempt the challenge for the next level you are aiming to complete across each skill
- You should have your coach or another junior mark this scorecard
- Use the Challenge Cards to understand the challenge
- · Be supportive of others at all times
- The challenge isn't a test so enjoy your attempt and try your best
- If you complete a challenge you or your coach should mark it as complete on the GLF. Connect App and in the MyAcademy folder.
- For every successful attempt a tick is placed in the box for that attempt on the scorecard opposite. If you succesfully completed the challenge a tick is placed in the complete column







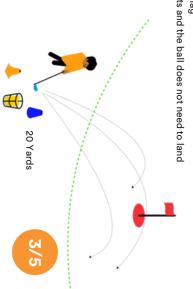
PITCHING

.....

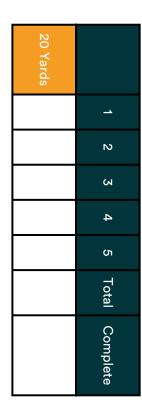
Junior Name:



- Pitching 3 balls on the green from a starting distance of
- on the green You have 5 attempts and the ball does not need to land



- You should attempt the challenge for the next level you are aiming to complete across each skill
- You should have your coach or another junior mark this scorecard
- Use the Challenge Cards to understand the challenge
- · Be supportive of others at all times
- The challenge isn't a test so enjoy your attempt and try your best
- If you complete a challenge you or your coach should mark it as complete on the GLF. Connect App and in the MyAcademy folder.
- For every successful attempt a tick is placed in the box for that attempt on the scorecard opposite. If you succesfully completed the challenge a tick is placed in the complete column



Y SCORECA



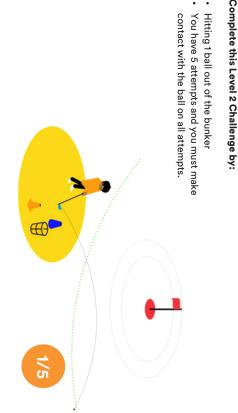


Challenge Scorecard

BUNKER PLAY

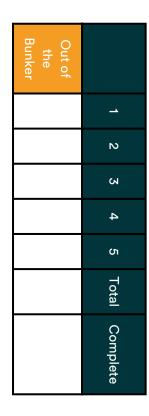
.....

Junior Name:





- You should attempt the challenge for the next level you are aiming to complete across each skill
- You should have your coach or another junior mark this scorecard
- Use the Challenge Cards to understand the challenge
- · Be supportive of others at all times
- The challenge isn't a test so enjoy your attempt and try your best
- If you complete a challenge you or your coach should mark it as complete on the GLF. Connect App and in the MyAcademy folder.
- For every successful attempt a tick is placed in the box for that attempt on the scorecard opposite. If you succesfully completed the challenge a tick is placed in the complete column







Scorecard

DRIVER

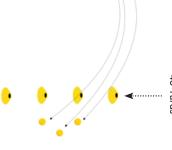
.....

Junior Name:

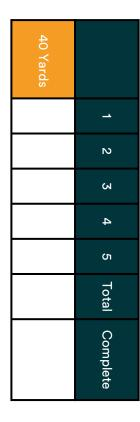
Complete this Level 2 Challenge by:

must carry a minimum of 40 yards. You have 5 Hitting 2 shots in the air with the Driver. The ball





- You should attempt the challenge for the next level you are aiming to complete across each skill
- You should have your coach or another junior mark this scorecard
- Use the Challenge Cards to understand the challenge
- · Be supportive of others at all times
- The challenge isn't a test so enjoy your attempt and try your best
- If you complete a challenge you or your coach should mark it as complete on the GLF. Connect App and in the MyAcademy folder.
- For every successful attempt a tick is placed in the box for that attempt on the scorecard opposite. If you succesfully completed the challenge a tick is placed in the complete column



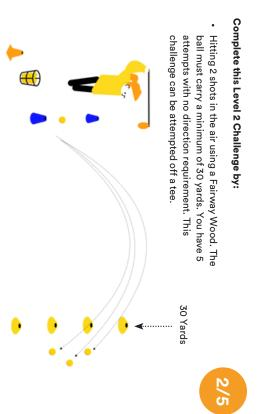




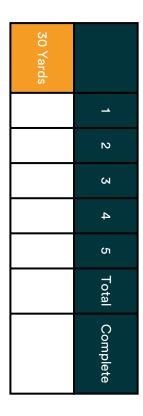
Challenge Scorecard

FAIRWAY WOOD

Junior Name:



- · You should attempt the challenge for the next level you are aiming to complete across each skill
- · You should have your coach or another junior mark this scorecard
- · Use the Challenge Cards to understand the challenge
- Be supportive of others at all times
- The challenge isn't a test so enjoy your attempt and try your best
- If you complete a challenge you or your coach should mark it as complete on the GLF. Connect App and in the MyAcademy folder.
- · For every successful attempt a tick is placed in the box for that attempt on the scorecard opposite. If you succesfully completed the challenge a tick is placed in the complete column







Challenge Scorecard


IRON

.....

Junior Name:



with no direction requirement. This challenge can be carry a minimum of 20 yards. Hitting 3 shots in the air with an Iron. The ball must You have 5 attempts





- You should attempt the challenge for the next level you are aiming to complete across each skill
- You should have your coach or another junior mark this scorecard
- Use the Challenge Cards to understand the challenge
- · Be supportive of others at all times
- The challenge isn't a test so enjoy your attempt and try your best
- If you complete a challenge you or your coach should mark it as complete on the GLF. Connect App and in the MyAcademy folder.
- For every successful attempt a tick is placed in the box for that attempt on the scorecard opposite. If you succesfully completed the challenge a tick is placed in the complete column

